POPULATION







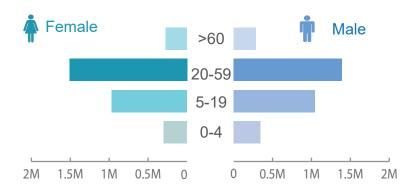


Average HH Size 5.29

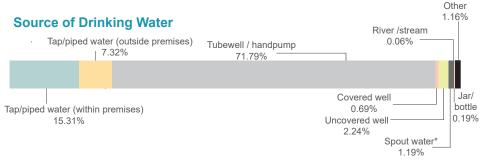


Sex Ratio 100.55

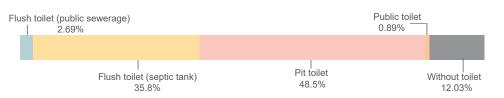


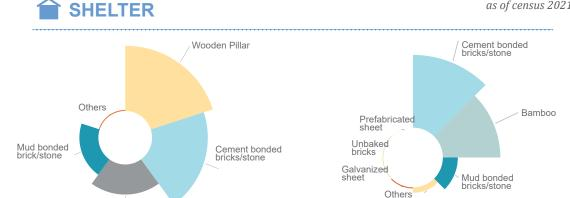


WATER AND SANITATION



Type of Toilet Used



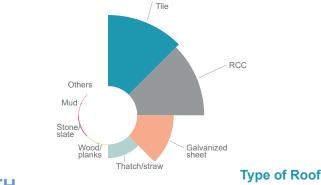


Type of House Foundation

with pillar



Wood/planks



\$ HEALTH

Type of Roo



Health facilities



Hospitals

Public

1,040

Total Public health facilities

Total Public Hospitals

Non-Public

72 L

Total Non-public health facilities

Total non-public Hospitals

Sources

National Statistics Office, Census 2021: Popultion, WASH and Shelter Health: HMIS 2020/21

as of census 2021



EDUCATION

Type of school



3,286 Community Schools



936 Institutional **Schools**

Total number of Teachers (Primary)

17,258

5,489

Total number of Teachers (Secondary)

2,971

1,870



Total number of Students (Primary)

968,868

199,654



Total number of Students (Secondary)

232,776

33,065



Literacy Rate %

55%



VULNERABLE GROUPS



WRA

27%

Women of reproductive age (WRA) Estimated based on Census per total female population



Expected Preganancy

03%

Estimated based HMIS projection 2020/21



Expected live births

02%

Estimated based HMIS projection 2020/21



5 to 19

0 to 4

Ag 0.8%

0.9%

out of 0.9M

out of 1.5 M

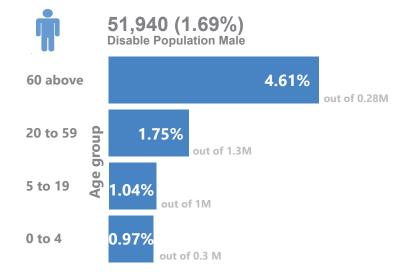
out of 0.29 M

9.3%

8.9%

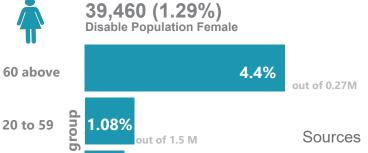


Person with Disabilities by gender and age group



VULNERABLE GROUPS

Elderly



Sources

Eduaction Management Information System 2021/22

Vulnerable Groups: National Statistics Office, Census 2021

Note*:

This is a living document. We will be continuously editing and updating with revisions.

Icons: https://thenounproject.com/