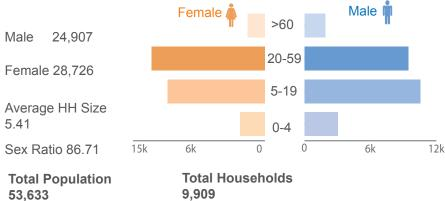


PUNARBAS MUNICIPALITY

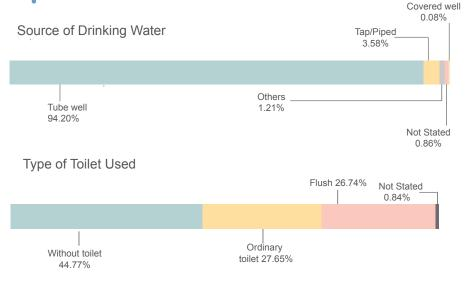
EMERGENCY RESPONSE PREPAREDNESS

as of July 2020

POPULATION

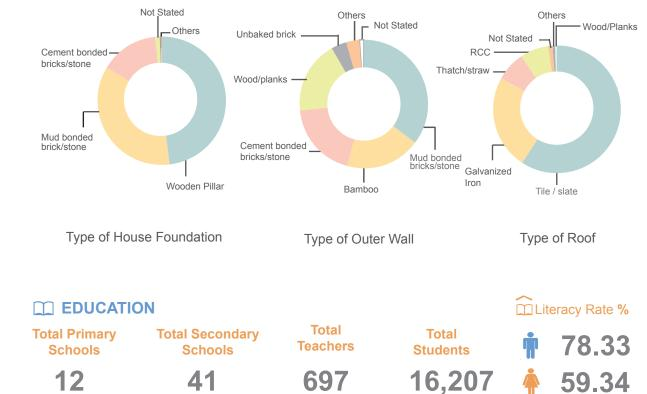


T WATER AND SANITATION



A **VULNERABLE GROUPS** 3 Lactating 9.20% Estimated based on population age 00-23 Differently Elderly months by total population. Population abled 3.53% 825 Estimated based on expected pregnant 2.66% Pregnant population by total population. Population 3.69% 737 Estimated based on total live births by total population. Neonate 2.26% • Population

SHELTER



Sources

Population/WASH/Differently able/Elderly/Shelter/Literacy rate: Province Summary Population Census 2011

Education(Primary/Secondary schools) EMIS, 2018/19

Education(Teachers/Students) EMIS, 2017/18

Vulnerable (Neonate, Pregnant & Lactating) :

Calculated from Annual Report, DoHS (2018/19)

Icons : https://thenounproject.com/