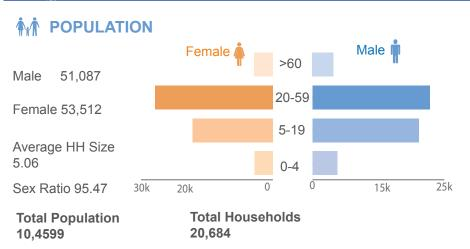
as of July 2020



VULNERABLE GROUPS

Lactating Population

7.54%

Estimated based on population age 00-23 months by total population.



Differently abled

Pregnant Population

2.66% Esting popul

Estimated based on expected pregnant population by total population.



3.81%

765

Neonate Population



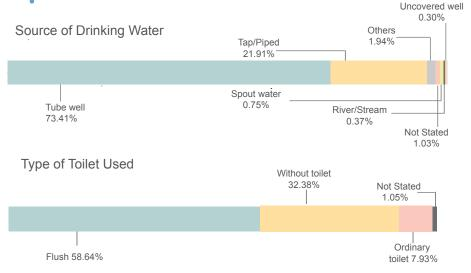
2.26% Estimated based on total live births by total population.



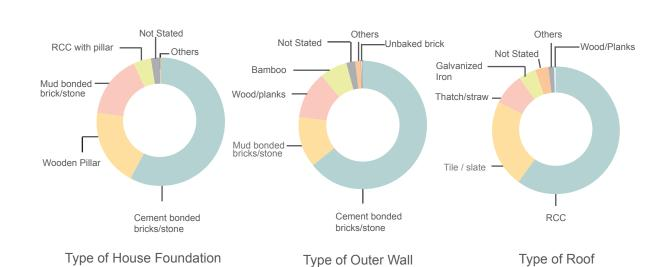
4.12%

596

WATER AND SANITATION



SHELTER



Sources

 $Population/WASH/Differently\ able/Elderly/Shelter/Literacy\ rate:$

Province Summary Population Census 2011

Education(Primary/Secondary schools)

EMIS, 2018/19

Education(Teachers/Students)

EMIS, 2017/18

Vulnerable (Neonate, Pregnant & Lactating):

Calculated from Annual Report, DoHS (2018/19)

EDUCATION

Total Primary Schools

Total Secondary Schools

QQ

Total Teachers

1,752

Total Students

21,273

ſ

87.62

Literacy Rate %

Å

67.69