

### TIKAPUR MUNICIPALITY

### **EMERGENCY RESPONSE PREPAREDNESS**

as of July 2020

3

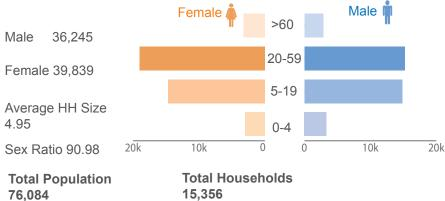
abled

644

603

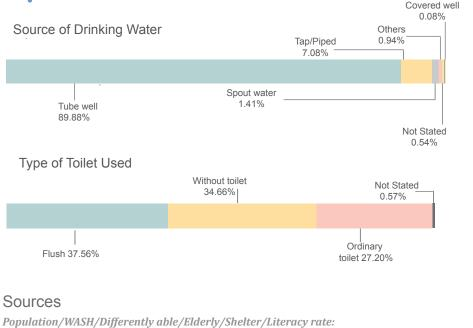
Differently

# **POPULATION**

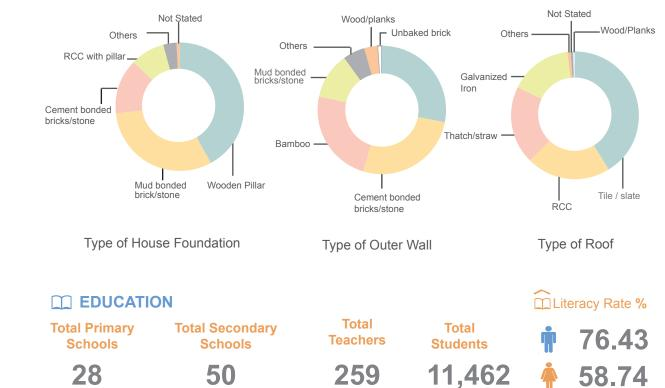


#### ß **VULNERABLE GROUPS** Lactating 7.57% Estimated based on population age 00-23 Elderly months by total population. Population 3.74% Estimated based on expected pregnant 2.57% Pregnant population by total population. **Population** 4.20% Estimated based on total live births by total population. Neonate 2.18% (٢ **Population**

## WATER AND SANITATION



### **SHELTER**



**Population/WASH/Differently able/Elderly/Shelter/Literacy rate:** Province Summary Population Census 2011

*Education( Primary/Secondary schools) EMIS*, 2018/19

*Education( Teachers/Students) EMIS, 2017/18* 

Vulnerable (Neonate, Pregnant & Lactating) :

Calculated from Annual Report, DoHS (2018/19)

Icons : https://thenounproject.com/