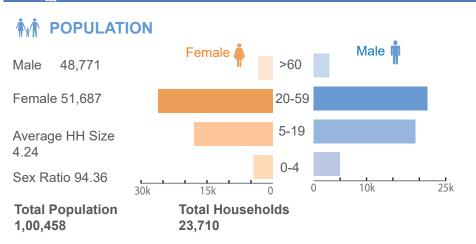
as of August 2020



VULNERABLE GROUPS

Population

7.13%

Estimated based on population age 00-23 months by total population.





Pregnant **Population**

Lactating



2.57%

Estimated based on expected pregnant population by total population.



2.94%

1,065

Neonate Population



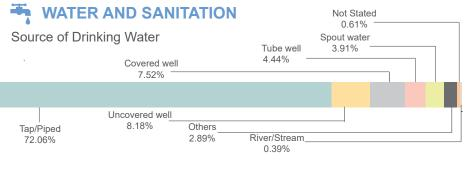
Estimated based on total live births 2.18% by total population.

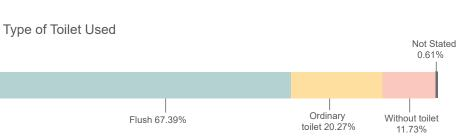
Wood/planks _

Not Stated

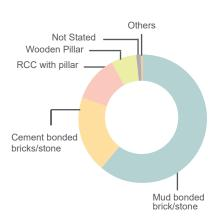


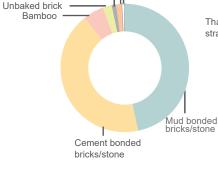
3.30% 883



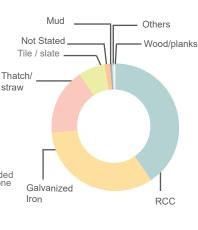


SHELTER





Others



Type of House Foundation

Type of Outer Wall

Type of Roof

Literacy Rate %

Sources

Population/WASH/Differently able/Elderly/Shelter/Literacy rate: Province Summary Population Census 2011

Education(Primary/Secondary schools)

EMIS, 2018/19

Education(Teachers/Students)

EMIS, 2017/18

Vulnerable (Neonate, Pregnant & Lactating):

Calculated from Annual Report, DoHS (2018/19)

EDUCATION

Total Primary Schools

35

Total Secondary Schools

85

Total Teachers

1,657

Total

Students

13,733



87.58

