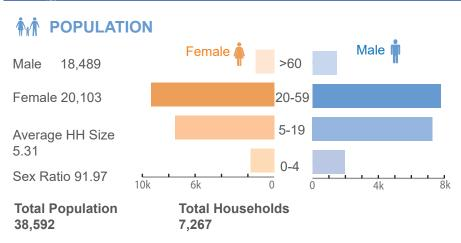
as of August 2020





8.65%

Estimated based on population age 00-23 months by total population.



Differently abled

**Pregnant Population** 

Lactating

**Population** 

2.67%

2.26%

Estimated based on expected pregnant population by total population.

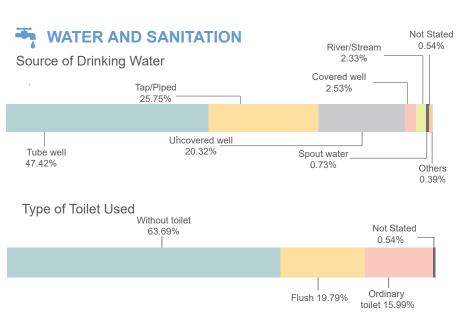
Estimated based on total live births

by total population.



3.81%

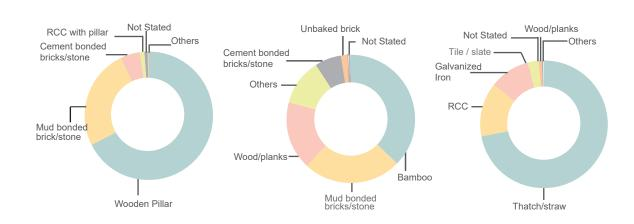
3.67% 460



**Neonate** 

**Population** 

## **SHELTER**



Type of House Foundation

Type of Outer Wall

Type of Roof

## Sources

Population/WASH/Differently able/Elderly/Shelter/Literacy rate: Province Summary Population Census 2011

Education(Primary/Secondary schools)

EMIS, 2018/19

Education (Teachers/Students)

EMIS, 2017/18

Vulnerable (Neonate, Pregnant & Lactating):

Calculated from Annual Report, DoHS (2018/19)

## **EDUCATION**

**Total Primary Schools** 

20

**Total Secondary Schools** 

20

**Total Teachers** 

602

**Total Students** 

7,984

70.59

Literacy Rate %



55.97