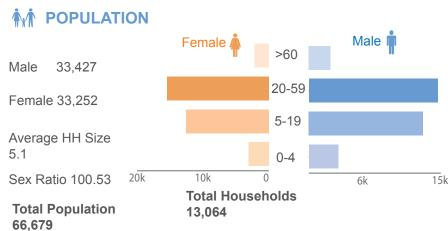
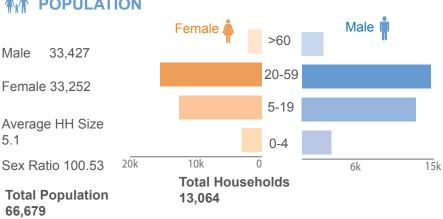
as of July 2020



















2.62%

Estimated based on expected pregnant population by total population.



3.68%





Estimated based on total live births by total population. 2.22%



3.20% 484



Not Stated 0.11%

Others 0.65%

Flush 21.13% Not Stated

0.13%

Tap/Piped

17.48%

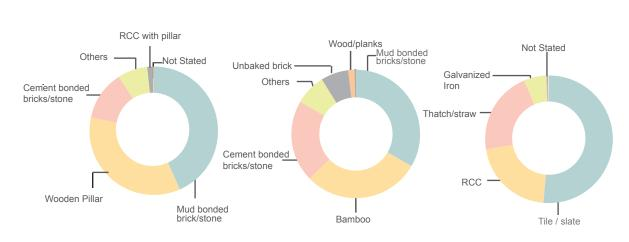
Ordinary

toilet 24.18%

Covered well

0.27%

SHELTER



Type of House Foundation

Type of Outer Wall

Type of Roof

Sources

Population/WASH/Differently able/Elderly/Shelter/Literacy rate: Province Summary Population Census 2011

WATER AND SANITATION

Source of Drinking Water

Tube well 81.44%

Type of Toilet Used

Without toilet

54.55%

Education(Primary/Secondary schools)

EMIS, 2018/19

Education(Teachers/Students)

EMIS, 2017/18

Vulnerable (Neonate, Pregnant & Lactating):

Calculated from Annual Report, DoHS (2018/19)

EDUCATION

Total Primary Schools

Total Secondary Schools

8

Teachers

Total

784

Total Students



66.84

Literacy Rate %

