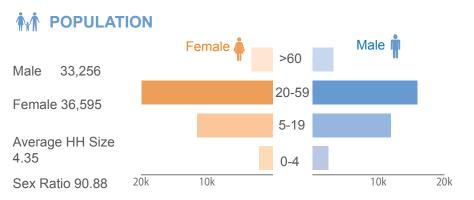
as of July 2020



Total Population 69,851

Total Households 16,070

VULNERABLE GROUPS



7.70%

Estimated based on population age 00-23 months by total population.



Differently abled

Estimated based on expected pregnant 2.60% population by total population.



4.48%

106

Neonate Population

Lactating

Population

Pregnant

Population



2.20%

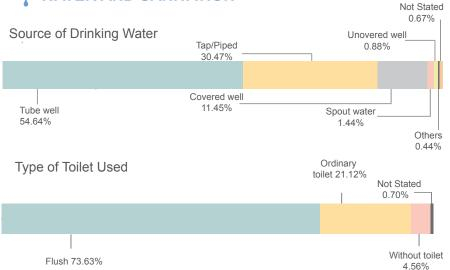
Estimated based on total live births by total population.



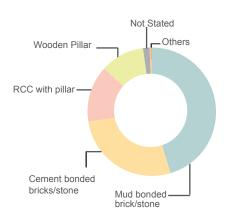
4.58% 100

Icons: https://thenounproject.com/

WATER AND SANITATION



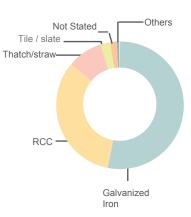
SHELTER



Type of House Foundation

Not Stated Wood/planks Others Bamboo -Mud bonded bricks/stone Cement bonded bricks/stone

Type of Outer Wall



Type of Roof

Sources

Population/WASH/Differently able/Elderly/Shelter/Literacy rate:

Province Summary Population Census 2011

Education(Primary/Secondary schools)

EMIS, 2018/19

Education(Teachers/Students)

EMIS, 2017/18

Vulnerable (Neonate, Pregnant & Lactating):

Calculated from Annual Report, DoHS (2018/19)

EDUCATION

Total Primary Schools

Total Secondary Schools

Total Teachers

1,146

Total Students

15,609

Literacy Rate %

