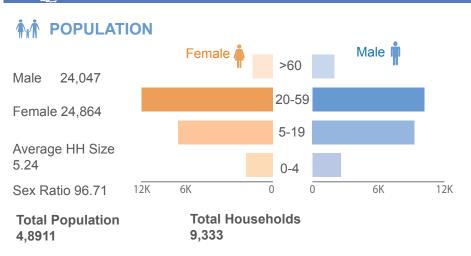
as of July 2020



# **VULNERABLE GROUPS** Lactating 8.16% **Population**





Pregnant **Population** 

2.61%

Estimated based on expected pregnant population by total population.

months by total population.

Estimated based on population age 00-23



4.10%

256

**Neonate Population** 

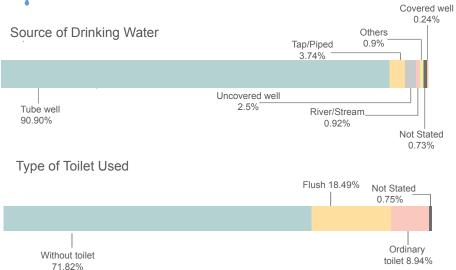


Estimated based on total live births 2.22% by total population.

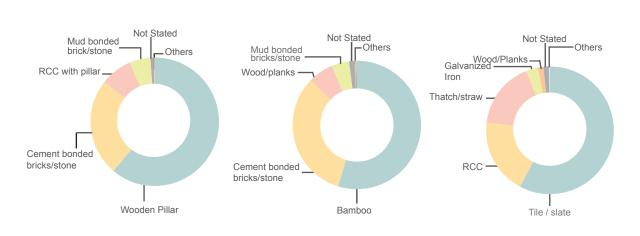


3.78% 163

# WATER AND SANITATION



# **SHELTER**



Type of House Foundation

Type of Outer Wall

Type of Roof

## Sources

Population/WASH/Differently able/Elderly/Shelter/Literacy rate:

Province Summary Population Census 2011

Education( Primary/Secondary schools)

EMIS, 2018/19

**Education(Teachers/Students)** 

EMIS, 2017/18

Vulnerable (Neonate, Pregnant & Lactating):

Calculated from Annual Report, DoHS (2018/19)

## **EDUCATION**

**Total Primary Schools** 

**Total Secondary Schools** 

6

**Teachers** 536

**Total** 

**Total Students** 

61.00

Literacy Rate %

6,828