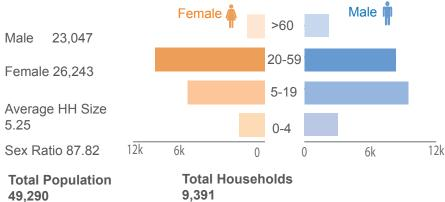


KALYANPUR MUNICIPALITY

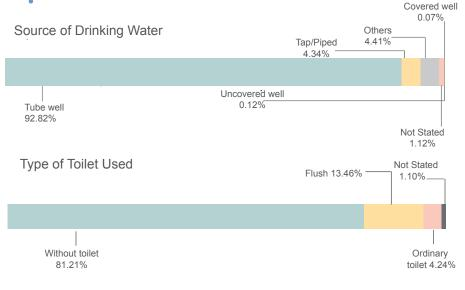
EMERGENCY RESPONSE PREPAREDNESS

as of July 2020





WATER AND SANITATION



ß **VULNERABLE GROUPS** 3 Lactating 9.5% Estimated based on population age 00-23 Differently Elderly months by total population. Population abled 4.50% 300 Estimated based on expected pregnant 2.62% Pregnant population by total population. **Population** 4.14% 237 Estimated based on total live births by total population. Neonate 2.22% (٢ **Population**

SHELTER

EDUCATION

Total Secondary

Schools

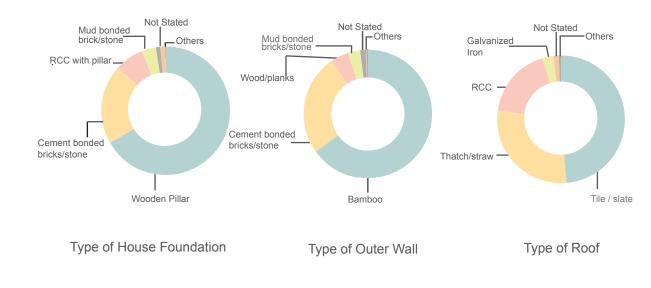
9

 \square

Total Primary

Schools

29



Total

Teachers

355

Total

Students

5,252

Sources

Population/WASH/Differently able/Elderly/Shelter/Literacy rate: Province Summary Population Census 2011

Education(Primary/Secondary schools) EMIS. 2018/19

Education(Teachers/Students) EMIS, 2017/18

Vulnerable (Neonate, Pregnant & Lactating) : Calculated from Annual Report, DoHS (2018/19)

Icons : https://thenounproject.com/

Literacy Rate %

56.74

32.40