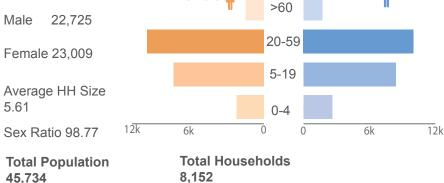
## HANUMANNAGAR KANKALINI MUNICIPALITY

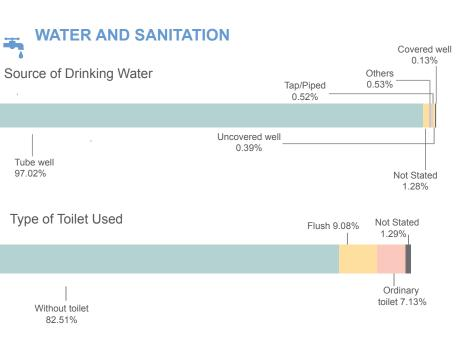
Male 🚺

## **EMERGENCY RESPONSE PREPAREDNESS**

as of July 2020







## **VULNERABLE GROUPS** 3 Lactating 9.13% Estimated based on population age 00-23 Differently Elderly months by total population. **Population** abled 3.71% 276 Estimated based on expected pregnant population by total population. 2.56% Pregnant Population 3.66% 192 Neonate Estimated based on total live births 2.17% by total population. (٢ **Population**

SHELTER

**EDUCATION** 

**Total Secondary** 

**Schools** 

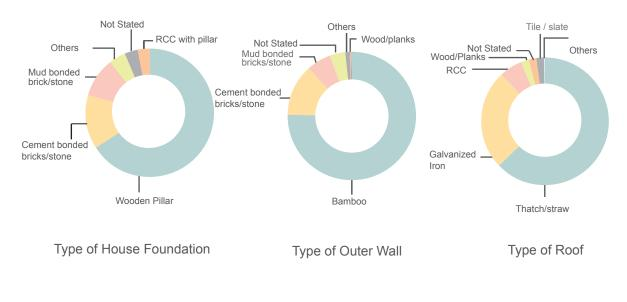
6

M

**Total Primary** 

**Schools** 

4



**Total** 

**Teachers** 

157

**Total** 

**Students** 

2,031

## Sources

Population/WASH/Differently able/Elderly/Shelter/Literacy rate: Province Summary Population Census 2011

Education(Primary/Secondary schools) EMIS, 2018/19

Education( Teachers/Students) EMIS, 2017/18

Vulnerable (Neonate, Pregnant & Lactating) : Calculated from Annual Report, DoHS (2018/19)

Icons : https://thenounproject.com/

Literacy Rate %

63.15

39.53